## KING



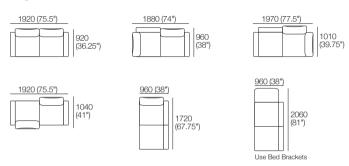
Delta Packages 2 STR DLX SEP | 3 STR DLX SEP | 6 SEP

## Delta Packages

### 2 Seater Deluxe SEP

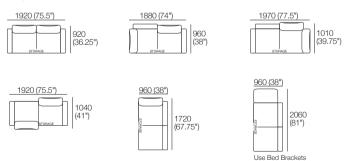
#### Package: 2 Seater DLX SEP AE

Components: 1x 2STR Base SEP, 2x Back, 2x Box Arm. Configurations:



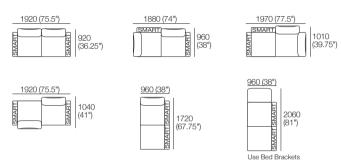
#### Package: 2 Seater Storage DLX SEP AE

Components: 1x 2STR Base SEP 1600 Storage, 2x Back, 2x Box Arm. Configurations:



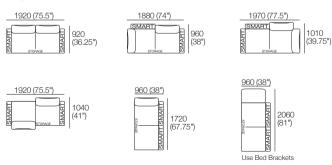
#### Package: 2 Seater DLX SEP SMART AE

Components: 1x 2STR Base SEP, 2x Back, 2x Box Arm SMART. Configurations:



#### Package: 2 Seater Storage DLX SEP SMART AE

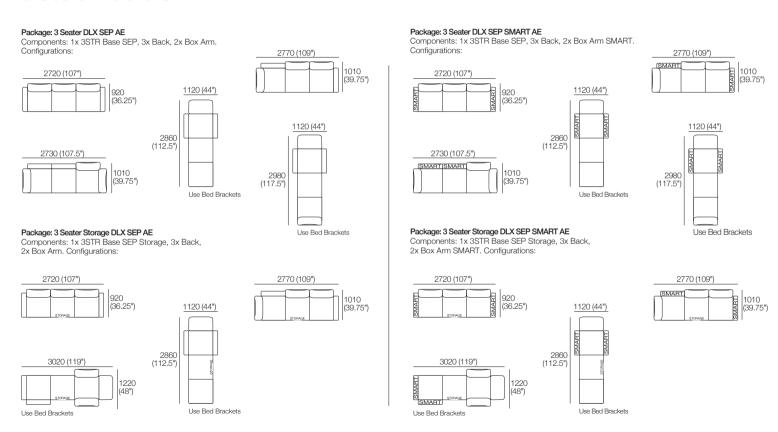
Components: 1x 2STR Base SEP 1600 Storage, 2x Back, 2x Box Arm SMART. Configurations:



Effective August 2023. Magic Joiner M105. Bed Brackets sold separately. Seat Position: STD 920 (36.25"); Deep 1010 (39.75"). King Living has a policy of continuous improvement, changes to products and specifications may be made without prior notice. Images and drawings are representative of design only. Accessories not included.

## Delta Packages

### 3 Seater Deluxe SEP



Effective August 2023. Magic Joiner M105. Bed Brackets sold separately. Seat Position: STD 920 (36.25"); Deep 1010 (39.75"). King Living has a policy of continuous improvement, changes to products and specifications may be made without prior notice. Images and drawings are representative of design only. Accessories not included.

# Delta Packages

### 6 SFP

Package: 6 SEP AE

#### Components: 1x 3STR Base SEP, 1x 2STR Base SEP. Components: 1x 3STR Base SEP, 1x 2STR Base SEP, 5x Back, 1x Box Arm. 5x Back, 1x Box Arm SMART. Configurations: Configurations: 3480 (137") 3480 (137") 4160 (164") 4160 (164") 920 (36.25") (36.25") (99.25") 2770 (109") 2770 (109") 2560 (100.75") 2610 2560 (100.75") (102.75") (102.75") 1600 (63") 1600 (63") 920 (36.25") 2220 2220 1600 (63") (87.5" (87.5") 2860 2860 (112.5")(112.5") SMART Use Bed Brackets Use Bed Brackets

Effective August 2023. Magic Joiner M105. Bed Brackets sold separately. Seat Position: STD 920 (36.25"); Deep 1010 (39.75"). King Living has a policy of continuous improvement, changes to products and specifications may be made without prior notice. Images and drawings are representative of design only. Accessories not included.

Package: 6 SEP SMART AE

2520 (99.25")

920

1600 (63")

(36.25")